

2002 New England Air Quality Study AGU Fall Meeting, Dec. 11, 2003

Non-Refractory Submicron Aerosol Organic Composition During NEAQS



Ann Middlebrook, Brendan Matthew, Joost de Gouw, Carsten Warneke, Paul Goldan, Bill Kuster, Eric Williams, and Stu McKeen, NOAA AL

Trish Quinn and Tim Bates, NOAA PMEL

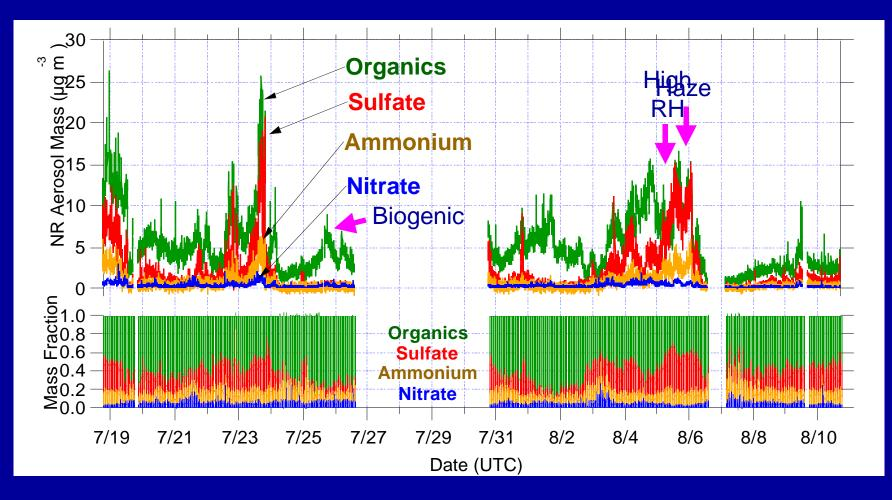


Manjula Canagaratna and Doug Worsnop, Aerodyne Research Inc.

Outline: What is the Organic Aerosol Mass?

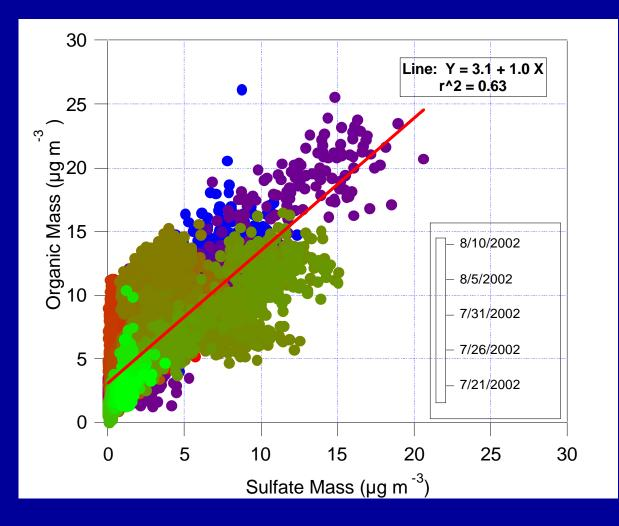
- Overall Aerosol Mass Spectrometer (AMS) Observations
 - Non-refractory (NR) volatile at 540 C
- Organic Component of the Mass Spectra
 - m/z 44 (CO₂⁺) vs. organic mass
- Comparison with Organic Carbon Measurements
- Estimating Organic Mass with Gas Phase Species
- Summary and Implications

AMS NR Mass Loadings



- Mostly organic and ammonium sulfate organic dominates.
- Sulfate and nitrate mass tracked the organic mass.

Organic and Sulfate Mass

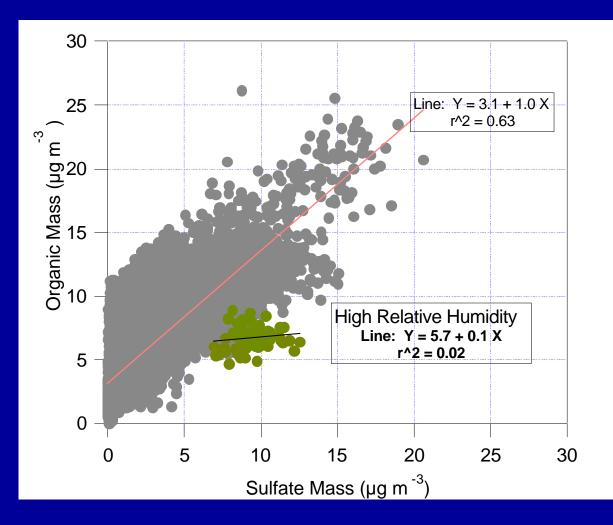


Sulfate and organic mass were correlated.

Formation of organic sulfates? Probably not -AMS sulfate and ammonium are highly correlated with PILS ($r^2 > 0.85$) and NH4:SO4 = 1.7. Why is it 1:1?

Synergistic processes? Not always!

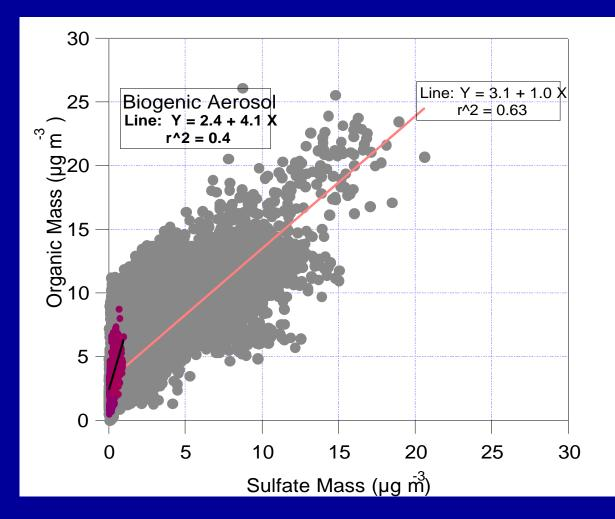
Organic and Sulfate Mass



High relative humidity period on 8/5 has a much lower slope.

Preferential aqueous processing of sulfur dioxide.

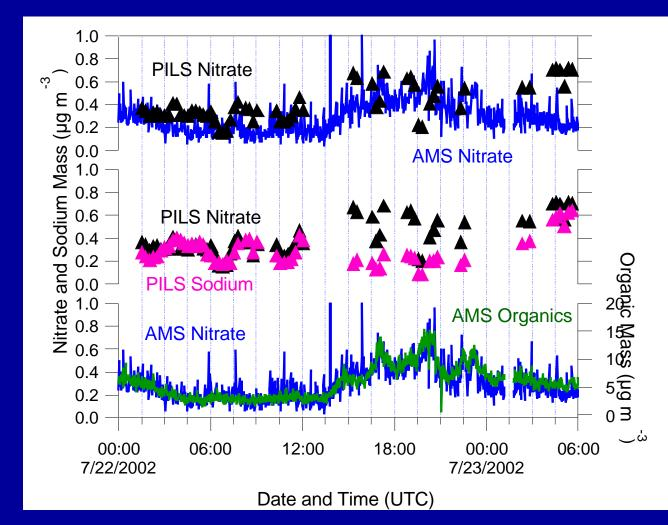
Organic and Sulfate Mass



Biogenic aerosols on 7/25 showed large increases of organics with low sulfate.

Continental air had biogenic volatile organic compounds and low sulfur dioxide (< 620 ppt).

AMS Nitrate and PILS Nitrate

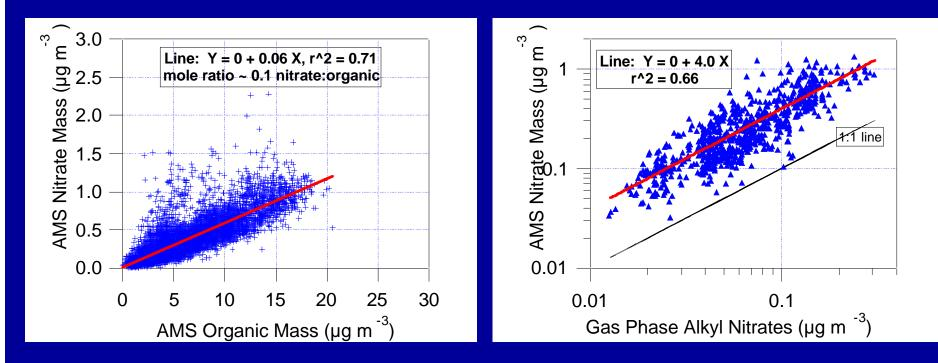


Unlike sulfate and ammonium, AMS and PILS nitrate are not well-correlated $(r^2 = 0.3).$

PILS detects watersoluble species: ammonium nitrate sodium nitrate

AMS detects semivolatile species: ammonium nitrate organic nitrate?

AMS Nitrate and Organics



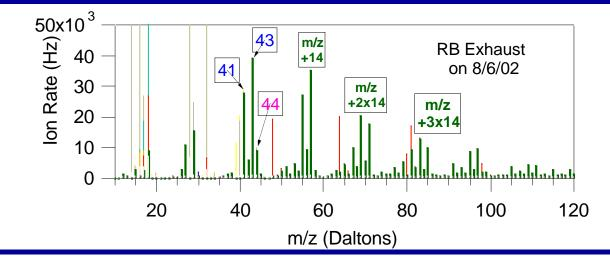
AMS nitrate and organic mass are highly correlated. AMS nitrate mass and GC/MS gas phase alkyl nitrates are highly correlated.

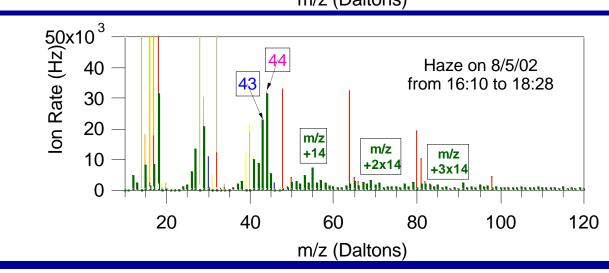
AMS nitrate is probably organic and a significant fraction of the organic molecules could contain a nitrate functionality.

Sample Mass Spectra of NEAQS Aerosols

 $m/z 41 = C_3 H_5^+$

 $m/z 43 = C_3 H_7^+ \text{ or } CH_3 CO^+$



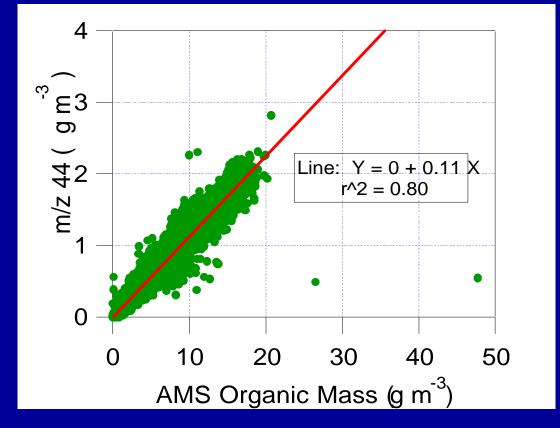


 $m/z 44 = CO_2^+$

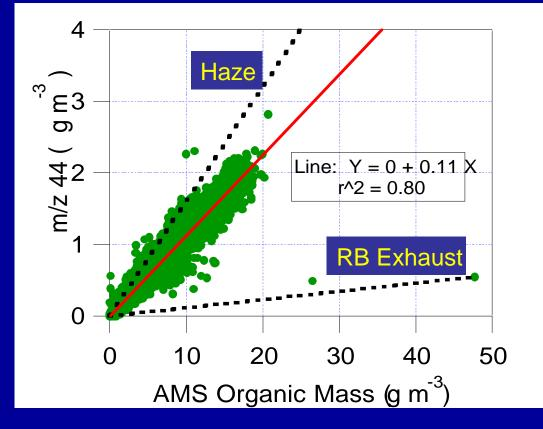
Ron Brown (RB) Exhaust strong alkyl pattern of m/z + n x 14 m/z 44/organic mass is low (0.026) small particles » fresh aerosol

Haze Particles weak alkyl pattern of m/z + n x 14 m/z 44/organic mass is high (0.16) large particles » aged aerosol

m/z 44 vs. Organic Mass



m/z 44 vs. Organic Mass



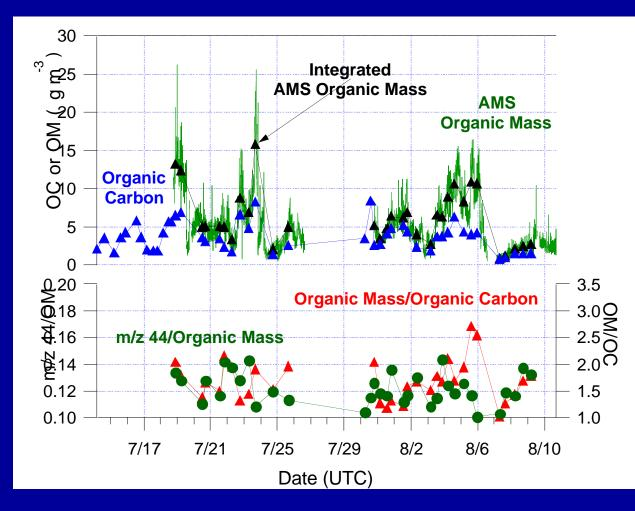
NEAQS average ratio is 0.11.

Haze ratio is representative of oxidized, aged organic aerosol.

RB exhaust ratio is representative of unoxidized, fresh organic aerosol.

NEAQS organic aerosol was generally oxidized (aged). Fast (a few hours).

Organic Mass and Organic Carbon



Organic Mass and Organic Carbon are correlated $(r^2 = 0.8).$

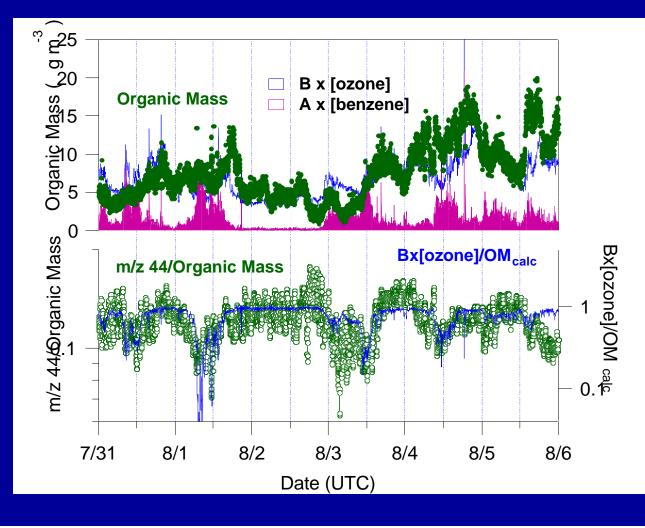
OM/OC averaged 1.7.

OM/OC ratio and m/z 44/organic mass are not always correlated $(r^2 = 0.15).$

Need more comparisons.

Calculation of Organic Mass

OM_{calc} = constant + A x [benzene] (primary anthropogenic species) + B x [ozone] (secondary species)



Organic mass can be estimated with ozone and benzene.

Ratio of ozone to benzene follows similar trend as ratio of m/z 44 to organic mass.

Summary

- Organics and sulfate dominated the AMS non-refractory mass.
- AMS probably detected organic nitrate.
 - 1 out of 10 organic molecules might contain nitrate.
- Used m/z 44 (CO₂⁺)/organic mass (OM) to distinguish spectra.
 - Most of the organic aerosol was oxidized.
- AMS organic mass is correlated with organic carbon (OC) data.
- AMS organic mass can be estimated with benzene and ozone.

Implications

- Organic aerosol was mostly aged, not fresh.
 - Rapid processing, sometimes with sulfate.
 - Organic acids film forming? hygroscopic?
- Organic nitrate may be an important aerosol species.

Acknowledgements

- The crew of the NOAA R/V Ronald H. Brown.
- Mattias Aldener, Wayne Angevine, Chuck Brock, Steve Brown, Chuck Eubank, Fred Fehsenfeld, Jim Meagher, Dan Murphy, Paul Murphy, Craig Simons, Harald Stark, and Donna Sueper (NOAA AL).
- Derek Coffman, Drew Hamilton, Jim Johnson, and Teresa Miller (NOAA PMEL)
- James Allan (University of Manchester Institute of Science and Technology) - AMS data analysis software.
- Jose Jimenez and other AMS users data interpretation.